

SV5108B, SV5108C

Low Power, 5th-order 8MHz filter, Quality Enhanced, Standard Definition Video Driver

Revision v1.1a

SAVITECH Corporation

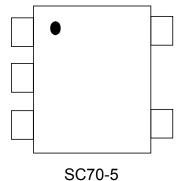
SV5108B/SV5108C www.savitech-ic.com

SV5108B, SV5108C

Low Power, 5th-order 8MHz filter, Quality Enhanced, Standard Definition Video Driver

Features

- Low power, low voltage design
- Operating voltage from +2.7V to +5.5V
- Low quiescent current: 6mA
- High PSRR: 62dB
- No compromised HBM 8KV ESD protection
- 5th-order filter integrated: 8MHz
- High-performance, +6dB-gain driver design
- Support driving single video cable or 150Ω load and two video cables or 75Ω loads
- Rail-to-Rail output
- Transparent input clamping
- Versatile AC- or DC-coupled configurations at inputs and outputs
- PCB space saving design in green SC70-5 package.



Description

The SV5108C are cost-effective, Standard Definition (SD) Video Drivers with enhanced video quality. With state-of-art low voltage and low power design, makes it ideal for low power CVBS-/SD- video system design. It features 5th-order filter and +6dB driver designed for replacing traditional 2nd~3th-order passive LC filtering solution that improves output video quality and reduces PCB space.

The SV5108C supports driving single video cable or 150Ω load and two video cables or 75Ω loads.

The 8KV ESD protection design also helps to reduce ESD protection cost, but still provides robust ESD protection and reduces any potential system reliability and safety issues from ESD threats.

Block Diagram

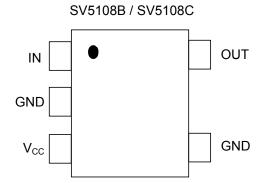


Ordering Information

Order Codes	Operation Range	Package	Packing
SV5108C-05SC-TR3	-40°C, +85°C	SO70-5	Tape & Reel, 3000pcs

SV5108B/SV5108C www.savitech-ic.com

Pin Configuration (Top view)



Pin Description

NAME	FUNCTION		
IN	Video input channel		
V _{CC}	Power supply		
GND	Ground		
OUT	Filter output channel		

Absolute Maximum Ratings

Parameter	Value	Unit
V _{cc} to GND, Supply Voltage,	6	V
Input Voltage	GND - 0.3 to (Vcc) +0.3	V
Storage Temperature Range	-65 to +150	°C
Continuous current through VDD or GND	100	mA
ESD Susceptibility: HBM	8000	V
ESD Susceptibility: MM	400	V

Stresses above those listed under Absolute Maximum Ratings may cause permanent damage to the device. This is a stress rating only; functional operation of the device at these or any other conditions above those indicated in the operational section of this specification is not implied. Exposure to absolute maximum rating conditions for extended periods may affect device reliability.

Caution

This integrated circuit can be damaged by ESD if you don't pay attention to ESD protection. SAVITECH recommends that all integrated circuits be handled with appropriate precautions. Failure to observe proper handling and installation procedures can cause damage.ESD damage can range from subtle performance degradation to complete device failure. Precision integrated circuits may be more susceptible to damage because very small parametric changes could cause the device not to meet its published specifications.

SV5108B/SV5108C www.savitech-ic.com

DC Electrical Characteristics

At RL = 150Ω connected to GND, VIN = 1Vpp, and CIN = 0.1μ F, all outputs AC coupled with 220 μ F, referenced to 400kHz, unless otherwise noted.

PARAMETER	CONDITIONS	TEMP	MIN	TYP	MAX	UNITS	
INPUT CHARACTERISTICS							
Output Lovel Chift \/oltage (\/ \)	V _{IN} = 0V, no load	+25°C		386	386 572		
Output Level Shift Voltage (V _{OLS})	V _{IN} = 0V, 110 load	-40°C to +85°C			670	mV	
Input Voltage Clamp (V _{CLAMP})	I _{IN} = -3.5mA	+25°C	-220	-104		- mV	
mput voltage Glamp (VCLAMP)	IIN0.0HIM	-40°C to +85°C	-300			mv	
Clamp Charge Current	V _N = V _{CLAMP} -100mV	+25°C	-600	-470		uA	
Clamp Charge Current		-40°C to +85°C	-780				
Voltage Gain (A _V)	R _L = 150 Ω	+25°C	5.7	6	6.4	- dB	
voltage dain (Av)		-40°C to +85°C	5.4		6.6	QD.	
OUTPUT CHARACTERISTICS							
Output Voltage High Swing	$V_{IN} = 3V$, $R_L = 150\Omega$ to GND	+25°C	4.3	4.74		V	
Output Voltage Flight Swiling		-40°C to +85°C	4.2				
POWER SUPPLY							
Operating Voltage Range		+25°C	2.7		5.5	V	
Power Supply Rejection Ratio (PSRR) $V_{CC} = 3.5V$ to 5.0V		+25°C		62		dB	
Quiescent Current (I _Q)	V _{IN} = 0V	+25°C		6		mA	

Specifications are subject to change without notice.

Electrical characteristics: Standard-Definition Filter Driver

 V_{CC} = +4.2V, GND = 0V, TA = -40°C to +85°C. RL = 150Ω connected to GND, V_{IN} = 1Vpp, and CIN = 0.1μF, all outputs AC coupled with 220μF, referenced to 400kHz. Typical values are tested at V_{CC} = +4.2V, TA = +25°C unless otherwise noted.

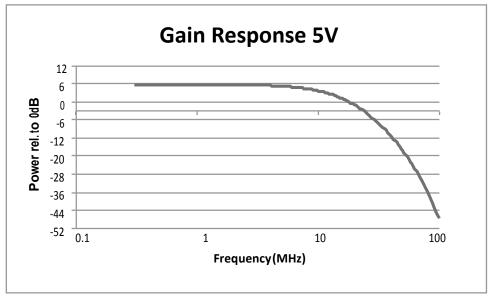
PARAMETER	CONDITIONS	TEMP	MIN	TYP	MAX	UNITS	
AC PERFORMANCE							
-3dB Bandwidth	$R_L = 150 \Omega$	+25°C		8		MHz	
-0.1dB to -1dB Bandwidth	$R_L = 150 \Omega$	+25°C		5.8		MHz	
Filter Response (Normalized Gain)	f _{IN} = 27MHz	+25°C		-30		dB	
Slew Rate	2V Output Step, 80% to 20%	+25°C		35		V/√s	
DifferentialGain (DG)	PAL AC coupled	+25°C		0.43		%	
Differential Phase (DP)	PAL AC coupled	+25°C		0.94		%	
Group Delay Variation (D/DT)	Difference between 400kHz and 5.8MHz	+25°C		12		ns	
Fall Time	2V Output Step, 80% to 20%	+25°C		26		ns	
Rise Time	2V Output Step, 80% to 20%	+25°C		20		ns	

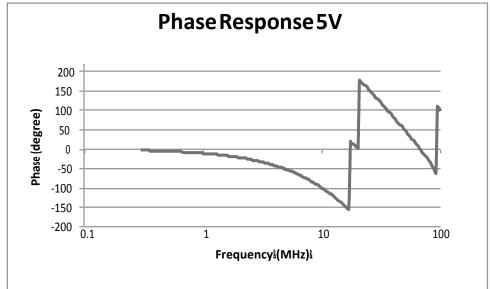
Specifications are subject to change without notice.

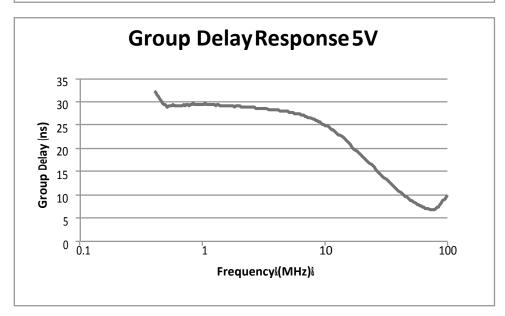
SV5108B/SV5108C www.savitech-ic.com

Typical Performance Characteristics

At VCC= 5V, TA = $+25^{\circ}$ C, RL = 150° D, all outputs AC coupled with 220uF, unless otherwise noted.

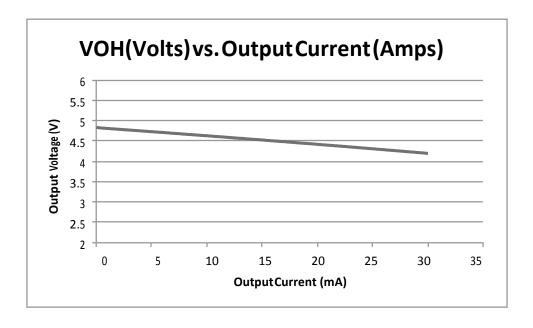


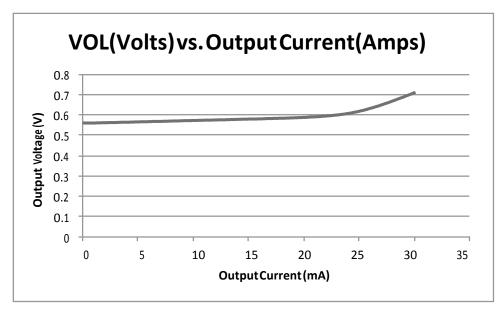




SV5108B/SV5108C www.savitech-ic.com

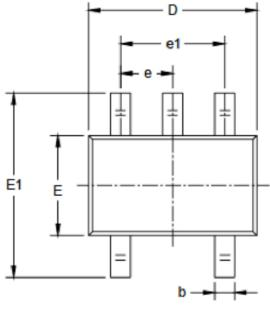
Typical Performance Characteristics

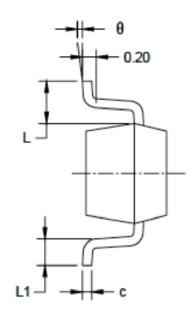


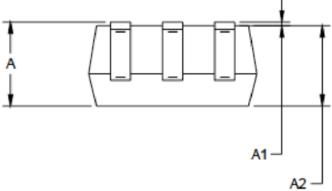


SV5108B/SV5108C www.savitech-ic.com

SC70-5 MECHANICAL DATA







Symbol	Dimensions In Millimeters		Dimensions In Inches		
-	MIN	MAX	MIN	MAX	
Α	0.900	1.100	0.035	0.043	
A 1	0.000	0.100	0.000	0.004	
A2	0.900	1.000	0.035	0.039	
b	0.150	0.350	0.006	0.014	
С	0.080	0.150	0.003	0.006	
D	2.000	2.200	0.079	0.087	
E	1.150	1.350	0.045	0.053	
E1	2.150	2.450	0.085	0.096	
e	0.65 TYP		0.026 TYP		
e1	1.300	1.300 BSC 0.051 BSC		BSC	
L	0.525	REF	0.021	REF	
L1	0.260	0.460	0.010	0.018	
θ	0°	8°	0°	8°	

SV5108B/SV5108C www.savitech-ic.com

Information furnished is believed to be accurate and reliable. However, SAVITECH assumes no responsibility for the consequences of use of such information nor for any infringement of patents or other rights of third parties that may result from its use. No license is granted by implication or otherwise under any patent or patent rights of SAVITECH. Specifications mentioned in this publication are subject to change without notice. This publication supersedes and replaces all information previously supplied. SAVITECH products are not authorized for use as critical components in life support devices or systems without express written approval of SAVITECH.

The SAVITECH logo is a registered trademark of Savitech Corporation.

All other names are the property of their respective owners

© 2011 Savitech Corporation - All Rights Reserved

SV5108B/SV5108C www.savitech-ic.com